

AUXILIUM COLLEGE (Autonomous)

(Accredited by NAAC with A+ Grade with a CGPA of 3.55 out of 4 in the 3rd cycle) Gandhi Nagar, Vellore – 6.

STAFF EVALUATION FEEDBACK

2021 - 2022

NAAC CYCLE IV SSR 2023



Auxilium College (Autonomous)Gandhi Nagar, Vellore-6 Evaluation of Staff by Students - 2021-2022 ODD and EVEN SEMESTERS

Statement	Very Good	Good	Average	Total	
1. Teaching	1643	604	97	2344	
2. Subject Knowledge	1678	589	77	2344	
3. Discipline	1771	514	59	2344	
4. Evaluation	1527	695	122	2344	
5. Creativity	1513	696	135	2344	
6. Approachability	1597	621	126	2344	
7. Punctuality	1598	636	110	2344	



86. Juga Buoh-a

PRINCIPAL AUXILIUM COLLEGE (Autonomous) Gandhi Nagar, Vellore - 632 006. Vellore District, Tamil Nadu.



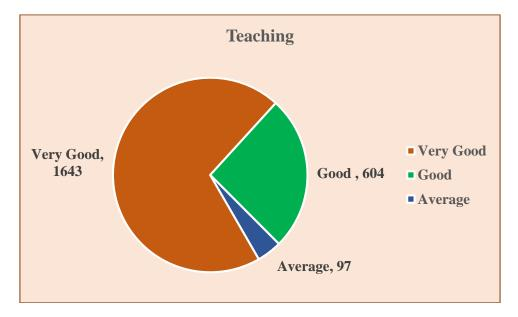
AUXILIUM COLLEGE (AUTONOMOUS), GANDHI NAGAR, VELLORE - 6 EVALUATION OF STAFF - 2021-2022 ODD AND EVEN SEMESTERS

Auxilium College consistently strives to uphold quality in the curriculum and ensures quality in teaching learning process. The IQAC initiates the conduct of feedback from students on staff through ERP. The feedbacks were analysed and shared with the Heads of the department and management in the council meeting, later it is shared with the individual staff members for carrying out further actions and to enhance the quality.

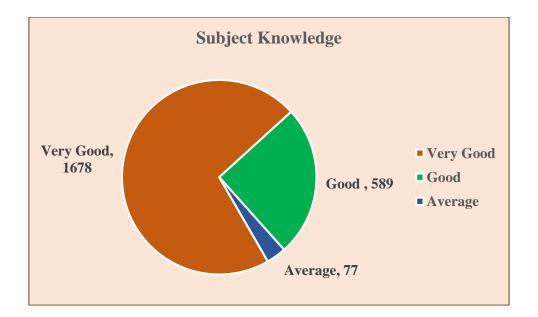
Total No. of Responses: 2344

Around 95% of staff are disciplined, punctual, approachable, creative and very effective in teaching with excellent subject knowledge and unbiased evaluation. The staff through their student centred selfless service help to achieve the college motto "Knowledge and Virtue".

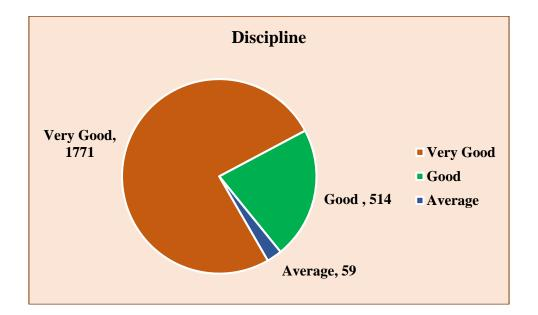
1. TEACHING				
OPTIONS	Very Good	Good	Average	TOTAL
RESPONSES	1643	604	97	2344
PERCENTAGE (%)	70.09	25.77	4.14	100



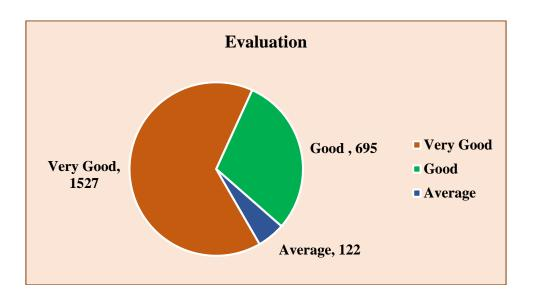
2. SUBJECT KNOWLEDGE				
OPTIONS	Very Good	Good	Average	TOTAL
RESPONSES	1678	589	77	2344
PERCENTAGE (%)	71.59	25.13	3.28	100



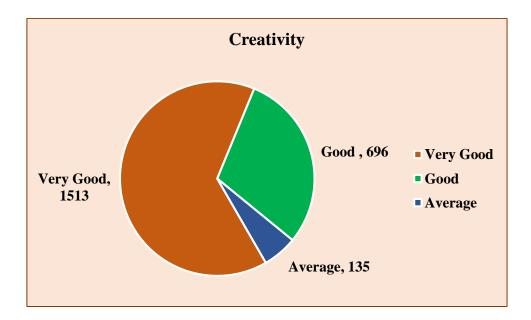
3. DISCIPLINE				
OPTIONS	Very Good	Good	Average	TOTAL
RESPONSES	1771	514	59	2344
PERCENTAGE (%)	75.55	21.93	2.52	100



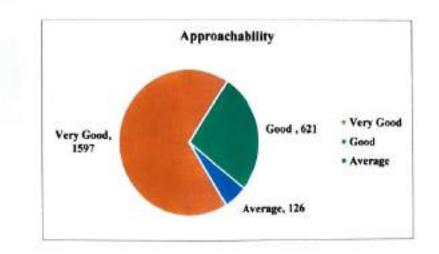
4. EVALUATION				
OPTIONS	Very Good	Good	Average	TOTAL
RESPONSES	1527	695	122	2344
PERCENTAGE (%)	65.15	29.65	5.20	100



5. CREATIVITY				
OPTIONS	Very Good	Good	Average	TOTAL
RESPONSES	1513	696	135	2344
PERCENTAGE (%)	64.55	29.69	5.76	100



6. APPROACHABILITY				
OPTIONS	Very Good	Good	Average	TOTAL
RESPONSES	1597	621	126	2344
PERCENTAGE (%)	68.13	26.49	5.38	100



7. PUNCTUALITY					
OPTIONS	Very Good	Good	Average	TOTAL	
RESPONSES	1598	636	110	2344	
PERCENTAGE (%)	68.17	27.13	4.69	100	

